2-JAW RADIAL GRIPPER **SERIES GK**

PRODUCT ADVANTAGES



"The compact"

Proven technology

We have more than 20 years of proven reliability, which ensures uninterrupted production for you

Best force/installation space ratio

Force transmission using the toggle lever enables high gripping force while optimally utilizing the installation space

Smooth stroke configuration

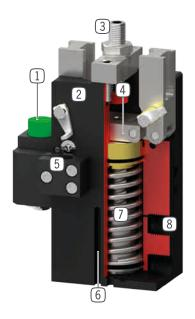
You can adjust the 180° opening angle to be unique to your application using an adjusting screw

> SERIES CHARACTERISTICS

Installation size	Version	
GKXX	N	NC
Spring closing C		•
10 million maintenance-free cycles (max.)	•	•
+ Magnetic field sensor	•	•
Self locking mechanism	•	•
IP 20 IP20	•	•



BENEFITS IN DETAIL



- 1 Buffer stop
 - absorption of kinetic energy for heavy and long gripper fingers
- 2 Robust, lightweight housing
 - Hard-coated aluminum alloy
- 3 Stroke adjustment screw
 - Infinitely adjustable opening stroke
- 4 Guided toggle lever mechanism
 - synchronized the movement of the gripper jaws
 - mechanically self-locking
- (5) Mounting block
 - mounting for inductive proximity switch
- 6 Sensing slot
 - mounting and positioning of magnetic field sensors
- 7 Integrated gripping force safety device
 - spring integrated into cylinder as energy storage
- 8 Energy supply
 - possible from several sides

► TECHNICAL DATA						
GK15	90	70 - 100	0,1 - 0,12	IP20		
GK20	90	150 - 210	0,23 - 0,3	IP20		
GK25	90	440 - 610	0,42 - 0,58	IP20		
GK35	90	950 - 1250	0,9 - 1,2	IP20		
GK40	90	1400 - 1820	1,7 - 2,2	IP20		
GK50	90	3500 - 4250	3,5 - 4,1	IP20		

► FURTHER INFORMATION IS AVAILABLE ONLINE



All information just a click away at: www.zimmer-group.com. Find data, illustrations, 3D models and operating instructions for your installation size using the order number for your desired product. Quick, clear and always up-to-date.

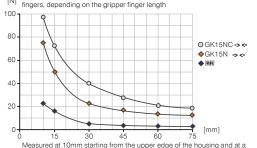
2-JAW RADIAL GRIPPER **INSTALLATION SIZE GK15**

PRODUCT SPECIFICATIONS



Gripping force diagram

Shows the arithmetic total of the individual forces that occur on the gripper [N]



Forces and moments

Displays static forces and moments that can also have an effect, besides the gripping force.



Mr [Nm]	0.4
My [Nm]	0.4
Fa [N]	75

RECOMMENDED ACCESSORIES



GRIPPING COMPONENTS



PB15N Buffer stop



SENSORS



MFS01-K-KHC-P1-PNP

Magnetic field sensor angled, cable 5 m



ENERGY SUPPLY



MFS01-S-KHC-P1-PNP

Magnetic field sensor angled, cable 0.3 m - M8 connector





GVM5

Straight Fittings - Quick Connect Style



CONNECTIONS / OTHER



KAG500

Plug-in connector Straight Cable 5m - Socket M8 (female)





KB3

SENSORS

Mounting block



KAW500

Plug-in connector Angled Cable 5m - Socket M8 (female)





NJ3-E2

Inductive proximity switch - Cable 5 m



ZE12H7X4

Centering Disc



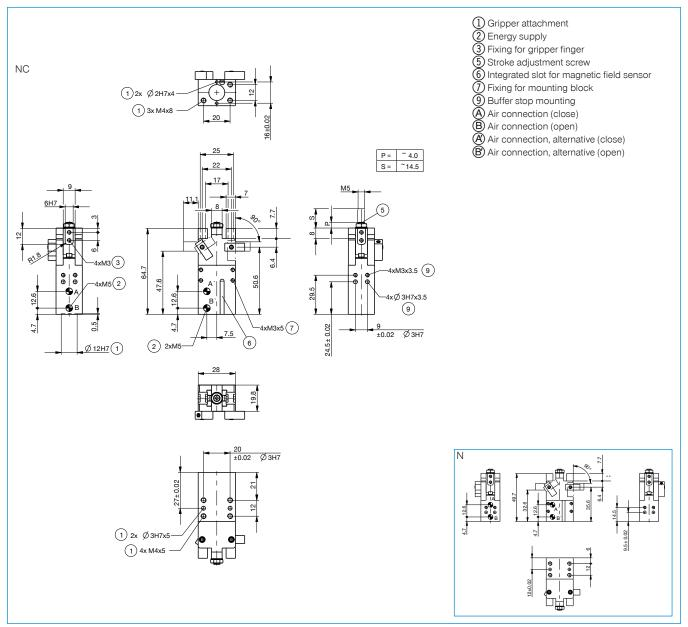
NJ3-E2SK

Inductive Proximity Switch Cable 0,3 m - Connector



	Technical data	
Order no.	GK15N-B	GK15NC-B
Stroke per jaw [°]	90	90
Gripping moment in closing [Nm]	1.2	1.6
Gripping moment secured by spring min. [Nm]		0.4
Gripping force in closing [N]*	70	100
Closing time [s]	0.1	0.2
Opening time [s]	0.1	0.2
Repetition accuracy +/- [mm]	0.06	0.06
Operating pressure min. [bar]	3	5
Operating pressure max. [bar]	8	8
Nominal operating pressure [bar]	6	6
Operating temperature min. [°C]	5	5
Operating temperature max. [°C]	+80	+80
Air volume per cycle [cm³]	2	2.4
Weight [kg]	0.1	0.12

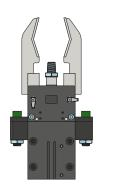
^{*}Measured from top edge of housing

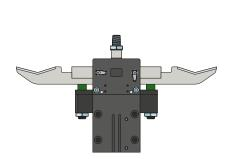


2-JAW RADIAL GRIPPERS SERIES GK FUNCTIONAL DESCRIPTION



GRIPPING COMPONENTS

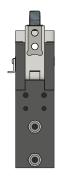


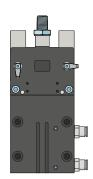


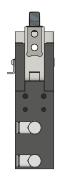
Buffer stop - PB

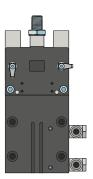
Absorption of kinetic energy for heavy and long gripper fingers The buffer stops are used primarily for fast, unthrottled jaw movements. They are equally suitable for long gripper fingers, high jaw mass and for cycle time optimization. The energy is absorbed by an elastomer damper.







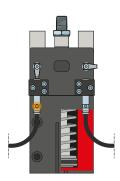


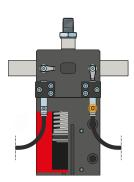


Pneumatic threaded connections

Available in straight and angled design. Can be chosen freely depending on the space conditions or installation situation.







Inductive sensors - NJ

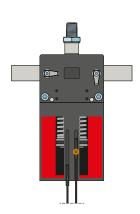
The mounting block is aligned to the cam switch, and the sensor is guided into the mounting block until the required switching distance to the cam switch is reached. Fine adjustment can be made by moving the mounting block again. The sensors are available in versions with 5 m cables with exposed leads and 0,3 m cable with connector, as well as with direct plug orientation.

2-JAW RADIAL GRIPPERS SERIES GK FUNCTIONAL DESCRIPTION

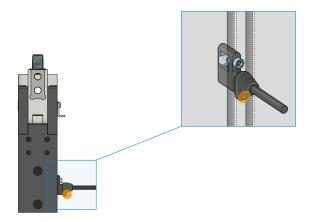


MFS02





MFS01

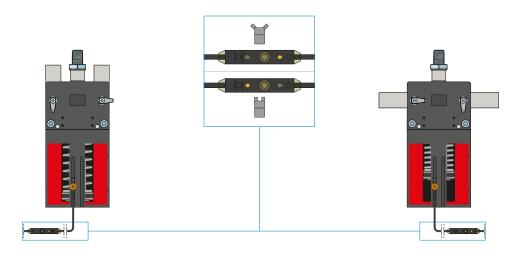


1-point magnetic field sensors - MFS

For non-contact sensing of the piston position

These sensors are installed in the C-groove of the gripper and detect the magnet attached to the piston of the gripper. To ensure use in a wide variety of space conditions, the sensors are available in two variants. While the horizontal MFS02, with straight cable outlet, disappears into the C-groove of the gripper almost completely, the vertical MFS01 is taller, but has a cable outlet that is offset at an angle of 90°. The variants are available in versions with 5 m cables with exposed leads and 0,3 m cable with connector.





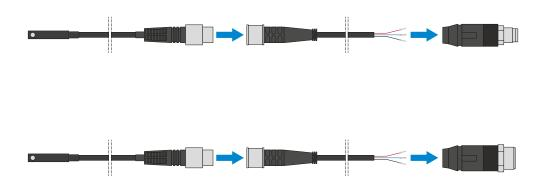
2-point magnetic field sensors - MFS

With two freely programmable switching points

Using the programming unit integrated in the cable, two switch points can be freely defined for this sensor. To do so, the sensor is clamped in the C-groove, the gripper approaches position one and the position is taught in using the teach button. Afterwards, the second position is approached with the gripper and programmed. To ensure use in a wide variety of space conditions, the sensors are available in two variants. While the horizontal MFS02, with straight cable outlet, disappears into the C-groove of the gripper almost completely, the vertical MFS01 is taller, but has a cable outlet that is offset at an angle of 90°. The sensors are available in versions with 5 m cables with exposed leads and 0,3 m cable with connector.



CONNECTIONS / OTHER



Plug-in connectors

For extending and fabricating the connection lines for the sensors

Cables with a length of 5 m with exposed leads are available. Depending on the specific needs, the cables can be shortened or fabricated with connectors in sizes M8 and M12.

2-JAW RADIAL GRIPPERS SERIES GK FUNCTIONAL DESCRIPTION



CONNECTIONS / OTHER







Centering disk

Is required in connection with an alignment pin to define the position of the gripper.