
3-JAW CONCENTRIC GRIPPERS WITH LONG STROKE **SERIES GD500**

PRODUCT ADVANTAGES



"The flat"

Reduced installation height due to horizontal drive Reduces the interference contours for your application

Proven T slot guide

This established and proven guiding technology stands for the highest process reliability like no other

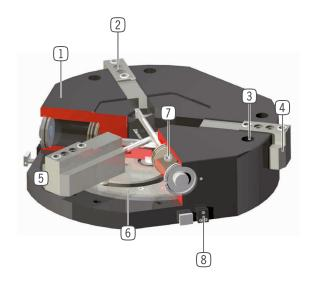
► Failure-free continuous operation

Our uncompromising "Made in Germany" quality guarantees up to 10 million maintenance-free cycles

SERIES CHARACTERISTICS Installation size GD5XX 10 million maintenance-free cycles (max.) Inductive sensor IP40



BENEFITS IN DETAIL



- 1 Robust, lightweight housing
 - Hard-coated aluminum alloy
- 2 Removable centering sleeves
 - quick and economical positioning of the gripper fingers
- 3 Mounting and positioning
- 4 Gripper jaw
 - ground, hardened steel
 - individual gripper finger mounting
- (5) Precise T-Slot guide
 - high forces and moments capacity
- 6 Cam
 - synchronized jaw movement
- 7 Drive
 - three double-acting pneumatic cylinders
- 8 Mounting block
 - mounting for inductive proximity switch

► TECHNICAL DATA

	Stroke per jaw	Gripping force	Weight	IP class
Installation size	[mm]	[N]	[kg]	
GD530	30	1300	7.4	IP40
GD540	40	2480	22.3	IP40
GD560	60	2480	34.3	IP40

► FURTHER INFORMATION IS AVAILABLE ONLINE



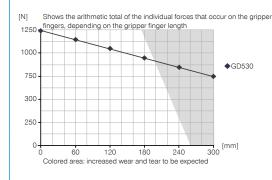
All information just a click away at: www.zimmer-group.com. Find data, illustrations, 3D models and operating instructions for your installation size using the order number for your desired product. Quick, clear and always up-to-date.

3-JAW CONCENTRIC GRIPPERS WITH LONG STROKE **INSTALLATION SIZE GD530**

PRODUCT SPECIFICATIONS



Gripping force diagram



Forces and moments

Displays static forces and moments that can also have an effect, besides the gripping force.



Mr [Nm]	300
Mx [Nm]	200
My [Nm]	300
Fa [N]	8000

► INCLUDED IN DELIVERY



2 [piece] Mounting block KB8K



6 [piece] Centering Disc DST41600

RECOMMENDED ACCESSORIES



ENERGY SUPPLY



SENSORS



GV1-4X8 Straight Fittings - Quick Connect Style



NJ8-E2S Inductive proximity switch - Connector M8





WV1-4X8

Angled Fittings - Quick Connect Style



CONNECTIONS / OTHER



DEV08

Quick Exhaust Valve



KAG500

Plug-in connector Straight Cable 5m - Socket M8 (female)





DSV1-8 Pressure safety valve

KAW500 Plug-in connector Angled Cable 5m - Socket M8 (female)





Pressure safety valve with quick exhaust



Plug-in connector customizable Straight - Connec-





SENSORS



Plug-in connector customizable Straight - Connector M12





NJ8-E2

Inductive proximity switch - Cable 5 m

	► Technical data
Order no.	GD530
Stroke per jaw [mm]	30
Gripping force in closing [N]	1300
Gripping force in opening [N]	1300
Closing time [s]	0.3
Opening time [s]	0.3
Repetition accuracy +/- [mm]	0.05
Operating pressure min. [bar]	3
Operating pressure max. [bar]	8
Nominal operating pressure [bar]	6
Operating temperature min. [°C]	5
Operating temperature max. [°C]	+80
Air volume per cycle [cm³]	170
Weight [kg]	7.4

